UNITED STATES

US Black Friday Cyber Monday report 2024

Exploring the habits and preferences of Black Friday and Cyber Monday shoppers in America.

Contents

- 1 Foreword
- 2 Report takeaways
- 3 Black Friday and Cyber Monday consumer insights
- 4 Who shopped last year, and which brands won?
- 5 Methodology



Foreword





With more than a third of Americans taking part in Black Friday and Cyber Monday sales each year, and 20% of Black Friday and Cyber Monday shoppers spending over \$500 last year, the retail opportunity remains significant.

In this report, we share the latest shopper insights, explore who Black Friday and Cyber Monday shoppers are, and look back at the 10 buzziest brands from last year's mega sale events."

Kenton Barello

Vice President, YouGov America

Get in touch

Explore our solutions

Run a survey

Report takeaways

- 1. A tentative year? Following economic headwinds, 27% of US Black Friday/Cyber Monday shoppers believe they will spend less during sale events this year than they did in 2023. In comparison, only 9% believe they will spend more than last year.
- 2. Categories of choice: Clothing leads the way as the top purchase category among all US Black Friday/Cyber Monday shoppers. Men are more likely than women to look for technology products, while shoppers aged 35+ are more likely to buy gifts than those aged 18-34.
- **3. Main motivators:** Perhaps unsurprisingly, the main motivator for Black Friday/Cyber Monday spending is discounts and deals (73%). This is followed by the opportunity to shop for Christmas (41%).
- **4.** The BFCM price tag: Black Friday/Cyber Monday shoppers spent \$325 on average last year in the US.
- **5. Driving awareness:** While online shopping websites are the top awareness driver among all Black Friday/Cyber Monday shoppers, social media drives significant impact among shoppers aged 18-34.

Unparalleled insights into what the world thinks

Our extensive, ever-growing source of connected, living data equips you with a rich understanding of your customers' complex lives. Understand what 27+ million registered panel members in more than 55 markets are thinking, and harness real-time data for smarter, evidence-based decisions with our suite of products.

Explore our solutions

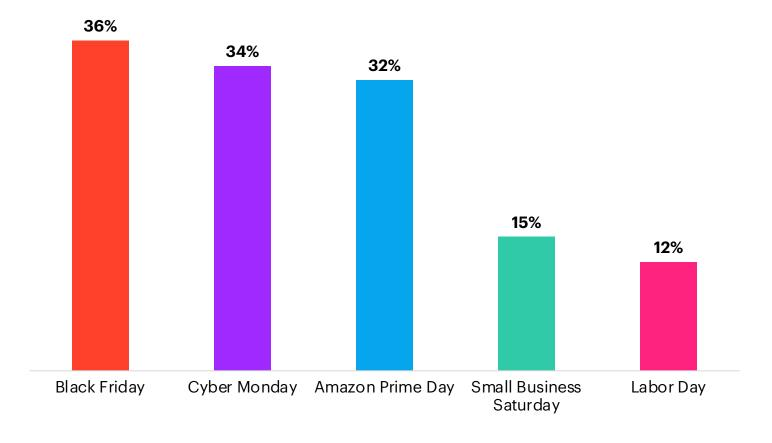


More than a third of Americans typically spend during Black Friday and Cyber Monday

36% of Americans are likely to make a purchase during Black Friday, while 34% are likely to make a purchase during Cyber Monday.

Get in touch

Percentage of Americans likely to make a purchase during each mega sale event:

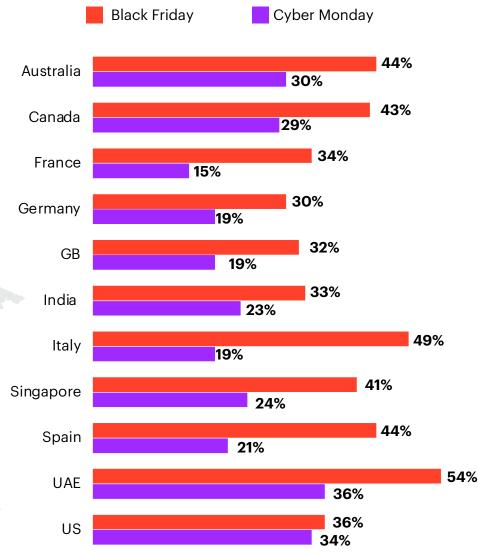


YouGov Surveys, July 12-30, 2024. US: n> 1,500 Results combine answers: somewhat likely and very likely to make a purchase.

Black Friday and Cyber Monday sales are now a global phenomenon

The US ranks eighth for Black Friday shopping intent among the 17 markets surveyed, but second for Cyber Monday shopping plans.





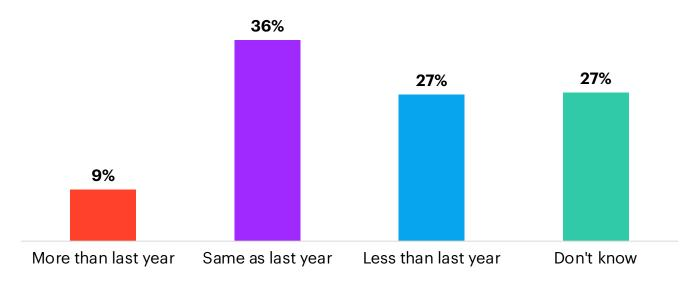
YouGov Surveys, July 12-30, 2024. AU, CA, FR, DE, GB, IN, IT, SG, ES, AE, US: n>1,000 Results combine answers: somewhat likely and very likely to make a purchase. Survey results also available for: DK, HK, ID, MX, PL, SE



Black Friday/Cyber Monday shoppers are taking a tentative approach this year

27% of US shoppers believe they will spend less than last year.

How much will you spend this year during mega sale events, such as Black Friday and Cyber Monday?



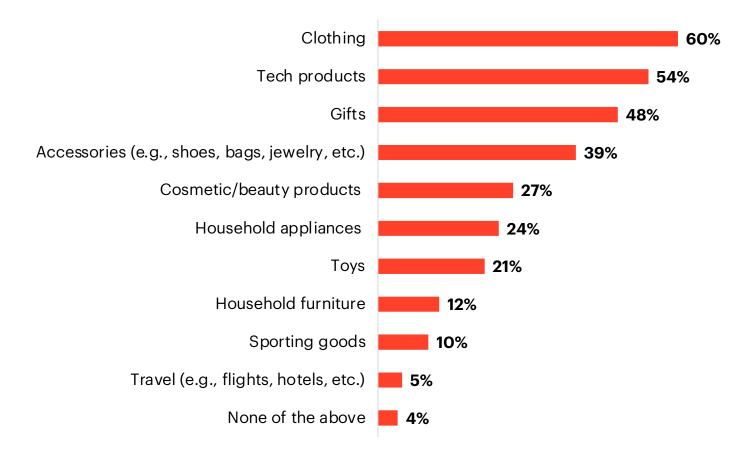
YouGov Surveys, July 12-30, 2024. US: n> 600 Group: Somewhat likely or very likely to make a purchase during Black Friday or Cyber Monday.

Clothing and tech products lead the way as top purchase types among shoppers

60% of Americans who are likely to make a purchase during Black Friday or Cyber Monday said they usually buy clothing during mega sale events, followed by 54% who buy tech products, and 48% who buy gifts.

Get in touch

What do you usually buy during mega sale events such as Black Friday and Cyber Monday? Please mark all that apply.



YouGov Surveys, July 12-30, 2024. US: n> 600 Group: Somewhat likely or very likely to make a purchase during Black Friday or Cyber Monday.

Male shoppers are more likely to shop for tech products, while female shoppers are more likely to buy clothing

Black Friday/Cyber Monday shoppers aged 35+ are more likely to buy gifts during mega sale events than those aged 18-34.

Get in touch

	Men	Women	
65%	Tech products ▲	Clothing ▲	64%
54%	Clothing ▼	Gifts ▲	57 %
36%	Gifts ▼	Tech products ▼	45%
35%	Accessories (e.g., shoes, jewelry, etc.)	Accessories (e.g., shoes, jewelry, etc.)	43%
23%	Household appliances	Cosmetic/beauty products 🛕	40%
	18-34	35+	
71%	Clothing A	Clothing ▼	54%
60%	Tech products ▲	Gifts ▲	51%
57 %	Accessories (e.g., shoes, bags, jewelry, etc.) ▲	Tech products ▼	51%
40%	Gifts ▼	Accessories (e.g., shoes, bags, jewelry, etc.) ▼	31%
35%	Cosmetic/beauty products 🛦	Household appliances	25%
	At least one child under 18	Not a parent or guardian	
65%	Clothing	Clothing	61%
51%	Gifts	Tech products	57%
50%	Tech products	Gifts	41%
38%	Toys 🛦	Accessories (e.g., shoes, bags, jewelry, etc.)	41%
37%	Accessories (e.g., shoes, bags, jewelry, etc.)	Cosmetic/beauty products	29%

YouGov Surveys, July 12-30, 2024. US: n> 100

Question: What do you usually buy during mega sales events such as Black Friday and Cyber Monday? Group: Somewhat likely or very likely to make a purchase during Black Friday or Cyber Monday.

\[\lambda \rightarrow \text{: Highlights statistically significant differences between comparison groups} \]

Nearly two-fifths of Black Friday/Cyber Monday shoppers do most of their holiday shopping during mega sale events.

39%

of Black Friday and Cyber Monday shoppers agree: "I do most of my gift or holiday shopping during mega sale events."

34%

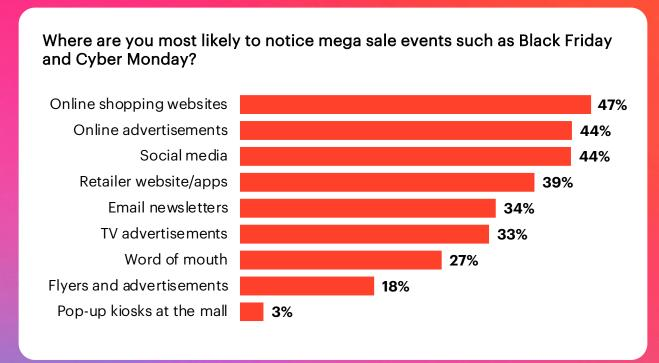
of Black Friday and Cyber Monday shoppers agree: "I hold off on making an essential purchase in the hopes that it will be available in a mega sale event offer." 31%

of Black Friday and Cyber Monday shoppers agree:"I hold off on making a **luxury purchase** in the hopes that it will be available in a mega sale event offer."



Online channels drive most awareness among Black Friday/Cyber Monday shoppers


Social media plays a particularly strong role in driving awareness among those aged 18-34, with 57% stating they are likely to notice mega sale events on this channel, compared to 38% of Americans aged 35+.



18-34	
Social media 🔺	57%
Online advertisements 🔺	56%
Retailer website/apps	46%
Online shopping websites	43%
Vord of mouth ▲	38%
35+	
Online shopping websites	48%
Online advertisements 🔻	39%
Social media ▼	38%
V advertisements ▲	37%
	36%

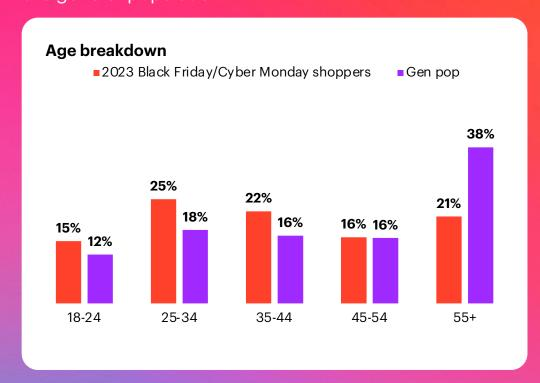
Profiling last year's Black Friday/Cyber Monday shoppers

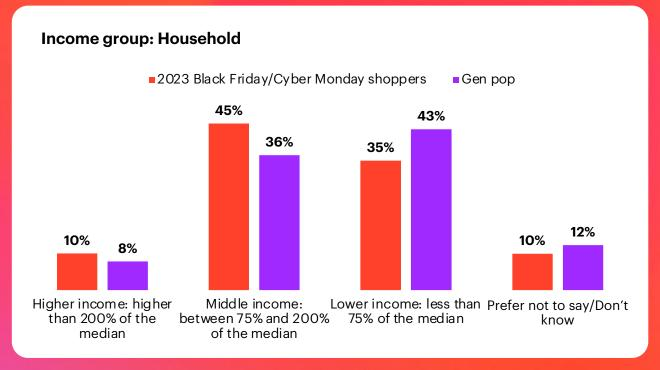
A profile deep dive into those who have made a purchase during a Black Friday or Cyber Monday sale event in the last 12 months.



Who were last year's Black Friday or Cyber Monday shoppers?

2023 Black Friday/Cyber Monday shoppers are more likely to be aged 18-44 and be middle-income, compared to the general population.





\$50

Black Friday/Cyber Monday shoppers spent \$325 on average last year

Nearly half of 2023 shoppers (47%) spent more than \$250, with clothing being the item purchased by the most shoppers.

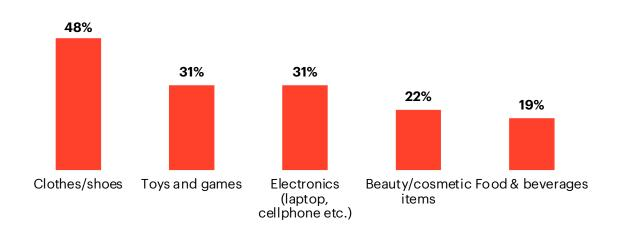
How much did you spend on shopping during the last Black Friday/Cyber Monday?

28%
27%
17%
14%
6%
Less than \$51-\$100 \$101-\$250 \$250-\$500 \$500- More than

\$1000

\$1000

Which of the following items did you purchase from stores as part of Black Friday/Cyber Monday shopping in the last 12 months? Please select all that apply.



Shoppers are motivated by discounts and deals, and they plan their spending in advance

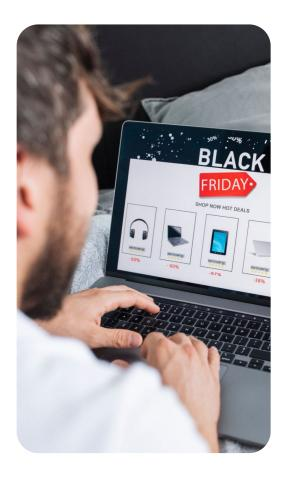
73% of 2023 shoppers say discounts and deals motivate them, followed by the opportunity to shop for Christmas (41%). More than 1 in 10 stated the "fear of missing out" (FOMO) as a motivator.





Which brands generated the most buzz during Black Friday/Cyber Monday 2023?

Ahead of 2024, we look back at the brands that drove the highest buzz during the month of November last year.



Top performing fashion retail brands* during Black Friday/Cyber Monday 2023

Rank	Brand name	Net buzz score: November 2023
1	Skechers	19.1
2	Old Navy	15.9
3	Nike	15.8
4	Rolex	14.4
5	Levi's	12.6
6	New Balance	12.5
7	Adidas	12.5
8	Under Armour	11.8
9	Victoria's Secret	11.6
10	The North Face	9.8



Top performing retail store brands during Black Friday/Cyber Monday 2023

Rank	Brand name	Net buzz score: November 2023
1	Home Depot	20.1
2	Costco	19.4
3	Lowe's	18.4
4	Walmart	18.3
5	Ace Hardware	16.4
6	Best Buy	14.3
7	IKEA	12.3
8	Target	12.0
9	Michaels	11.9
10	Sam's Club	11.5



Top performing tech & home electronics brands during Black Friday/Cyber Monday 2023

Rank	Brand name	Net buzz score: November 2023
1	iPhone	23.9
2	Samsung	23.1
3	Apple	21.3
4	Android	17.1
5	Roku	16.0
6	LG	15.3
7	Apple Watch	14.5
8	iPad	14.4
9	PlayStation	14.3
10	KitchenAid	13.1



Top performing skincare, hair and cosmetics brands during Black Friday/Cyber Monday 2023

Rank	Brand name	Net buzz score: November 2023
1	Dove	21.3
2	Olay	15.3
3	Vaseline	14.4
4	Neutrogena	14.0
5	CeraVe	14.0
6	Bath & Body Works	13.8
7	Aveeno	12.0
8	Sephora	11.6
9	Gold Bond	11.5
10	Head & Shoulders	11.3



Top performing video game brands during Black Friday/Cyber Monday 2023

Rank	Brand name	Net buzz score: November 2023
1	Super Mario Bros.	18.3
2	Minecraft	10.9
3	The Legend of Zelda	8.9
4	Call of Duty	8.4
5	Grand Theft Auto	7.4
6	Madden NFL	7.4
7	FIFA	6.9
8	Animal Crossing	6.5
9	Roblox	6.4
10	Mortal Kombat	6.3

Build a complete picture of your brand

Gain a deep understanding of your brand health and performance against top competitors in your industry with YouGov's brand and campaign tracking solutions.

Track key metrics, measure campaign effectiveness, and access real-time insights into what people think, feel, and say about your brand.

Explore brand tracking



Methodology

The insights in this report have been sourced via YouGov Surveys: Serviced, YouGov Profiles, and YouGov BrandIndex.

- The Black Friday and Cyber Monday consumer insights in this report were sourced via YouGov Surveys: Serviced providing rapid answers from the right audience.
 - The multi-region survey was conducted from July 12-30, 2024, with 1,503 US respondents.
- The profile deep-dive in this report was powered by YouGov Profiles, an ever-growing source of living consumer data, with 2+ million data variables from YouGov's 27+ million global panelists.

Additional data used in this report was accessed via Profiles+ USA on 2024-08-18.

 The Black Friday and Cyber Monday brand buzz rankings in this report come from YouGov's always-on, syndicated brand tracker, YouGov BrandIndex US.

Buzz scores are based on respondents' answers to the following question: "Over the past two weeks, which of the following brands have you heard something positive / negative about (whether in the news, through advertising, or talking to friends and family)?" Scores can range from -100 to +100.

Net buzz rankings are defined by a brand's positive buzz score during the month of November 2023 minus its negative buzz score during the month of November 2023.

A minimum base size (n) of 300 is required to rank.

YouGov

nankyou

Living Consumer Intelligence | yougov.com/business

YouGov, 2024, all rights reserved. All materials contained herein are protected by copyright laws. Any storage, reproduction or distribution of such materials, in whole or in part, in any form without the prior written permission of YouGov is prohibited. This information (including any enclosures and attachments) is propriety and confidential and has been prepared for the exclusive use and benefit of the addressee(s) and solely for the purpose for which it is provided. We make no representations, warranties or guarantees, whether express or implied, that the information is accurate, complete or

up to date. We exclude all implied conditions, warranties, representations or other terms that may apply and we will not be liable to you for any loss or damage, whether in contract, tort (including negligence), breach of statutory duty, or otherwise, even if foreseeable, arising under or in connection with use of or reliance on the information. We do not exclude or limit in any way our liability to you where it would be unlawful to do so.